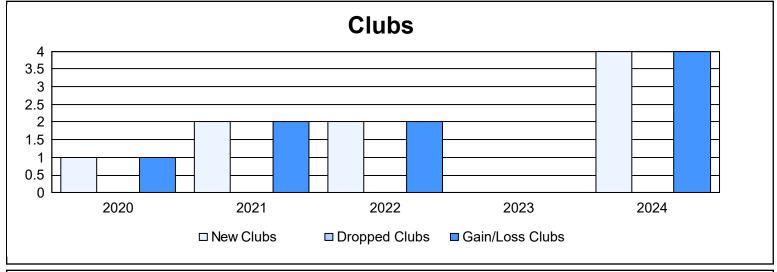
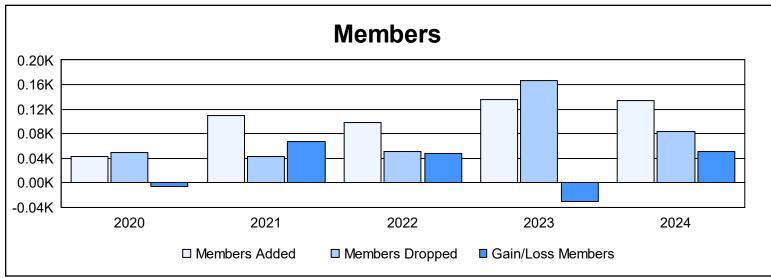
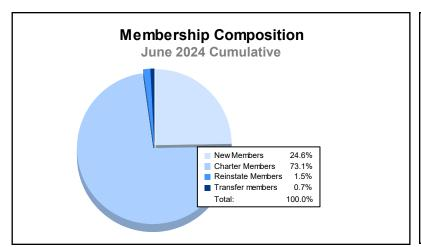
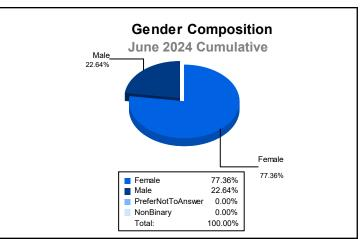
District 135 As of June 2024 Cumulative

Year	New Clubs	Dropped Clubs	Gain/ Loss Clubs	New Members	Charter Members	Reinstate Members	Transfer Members	Total Member Added	Total Members Dropped	Gain/ Loss Members
2019-2020	1	0	1	20	21	1	1	43	49	-6
2020-2021	2	0	2	52	55	3	0	110	43	67
2021-2022	2	0	2	47	49	1	1	98	51	47
2022-2023	0	0	0	35	38	59	4	136	166	-30
2023-2024	4	0	4	33	98	2	1	134	83	51
Average	2	0	2	37	52	13	1	104	78	26









MBR0065 Page 2 of 2 8/14/2024 5:25:11PM